
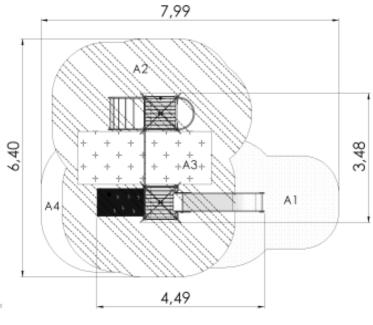
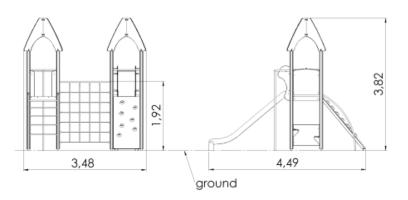
Product code: LM217-1 AUT PE





Critical fall height (CFH) A1: CFH 1,0m - 7,27m² A2: CFH 1,55m - 23,67m² A3: CFH 1,55m - 23,67m² A3: CFH 1,92m - 5,14m² A4: CFH 0,6m - 1,74m² Rubber surface area - 36,08m² Total area: 37,82m²



Inspiring the next generation - www.winamco.com - info@winamco.com

Technical information

Safety area width	6.4 m
Safety area length	7.99 m
Width of structure	3.48 m
Length of structure	4.49 m
Height of structure	3.82 m
Max. fall height	1.92 m
Recommended age of children	4+
For simultaneous use by several children	4-8

Product consists of

Platforms	1 pcs with a height 1.55 m Laminated wood
Platforms	1 pcs with a height 1.55 m Laminated wood
Roofs	2 pcs HDPE plastic
Slides	1 pcs with a height 1.55 m Stainless-steel, HDPE plastic sides
Climbing nets	1 pcs 16 mm six-strand PES cover braided steel ropes
Ladders	1 pcs Galvanized and powder-coated steel
Slopes	1 pcs Plywood
Fireman poles	1 pcs Galvanized and powder-coated steel
Play corners	1 pcs Plastic and wood
Activity panels	1 pcs HDPE plastic
Posts	8 pcs Laminated wood
Panels/Plates	4 pcs HDPE plastic
Tubes	6 pcs Galvanized and powder coated steel

Installation info

)

The product needs a safety surface

Play centre with two platforms, connected by a net climbing wall. Platforms can be accessed via a rock climbing slope or an arched ladder. A slide and a fireman? sole offer a way to slide down from the centre. The play centre comes equipped with a captain? shelm and a play corner with a bench, which can be fitted with either kitchen or car dashboard elements. The side panels of the play centre can be switched for various activity walls or thematic printed panels (animals, birds, fish, trees, berries, etc.). The design of the panels will be finalised with the client during ordering.