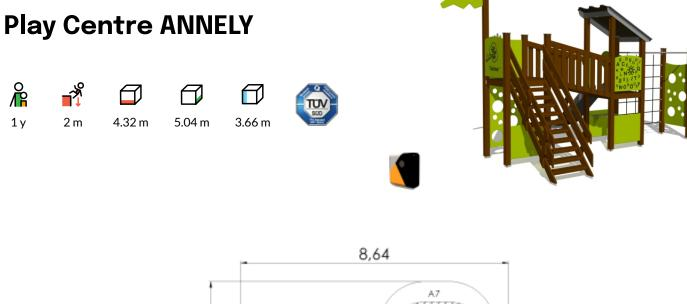
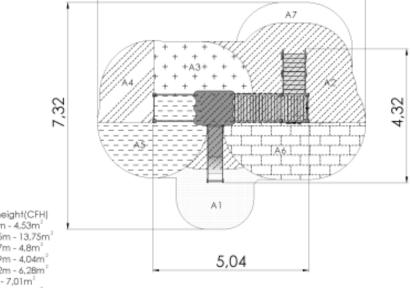
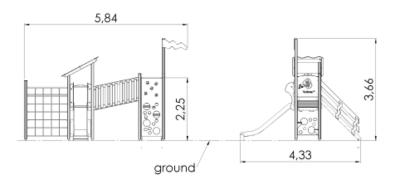
Product code: LM221 AUT PE





Critical fall height(CFH) A1: CFH 1.0m - 4.53m² A2: CFH 1.55m - 13.75m² A3: CFH 1.67m - 4.8m² A4: CFH 1.79m - 4.04m² A5: CFH 1.92m - 4.28m² A6: CFH 2m - 7.01m² A7: CFH 0.6m - 2.41m² Rubber surface area - 40.41m² Total area: 42.82m³



Inspiring the next generation - www.winamco.com - info@winamco.com

Technical information

Safety area width	7.32 m
Safety area length	8.64 m
Width of structure	4.32 m
Length of structure	5.04 m
Height of structure	3.66 m
Max. fall height	2 m
Recommended age of children	1+
For simultaneous use by several children	6-18

Product consists of

Platforms	1 pcs with a height 1.2 m Laminated wood
Platforms	1 pcs with a height 1.55 m Laminated wood
Roofs	1 pcs HDPE plastic
Slides	1 pcs with a height 1.2 m Stainless-steel, HDPE plastic sides
Climbing walls	2 pcs HDPE plastic
Climbing nets	1 pcs 16 mm six-strand PES cover braided steel ropes
Bridges	1 pcs
Stairs with handrails	1 pcs Laminated wood
Play corners	1 pcs Plastic and wood
Activity panels	1 pcs
	HDPE plastic
Posts	HDPE plastic 10 pcs Laminated wood
Posts Panels/Plates	10 pcs

Installation info

2
11 h
18 bags (25kg)
3,6x1,1x1,6m
465 kg

A play centre with two platforms and various climbing elements. Stairs with handrails lead up to the platform, which is connected to the others with a secure sloping bridge. Two climbing walls with varying difficulties and a rope climbing net help to practice dexterity skills. The platform with a slanted roof offers a slide for dashing down. A captain shelm, an activity panel and a fun play corner with a bench, which can be fitted with kitchen or car dashboard elements add an extra layer of fun. The side panels of the play centre can be switched for various activity walls or thematic printed panels (animals, birds, fish, trees, berries, etc.). The design of the panels will be finalised with the client during ordering.